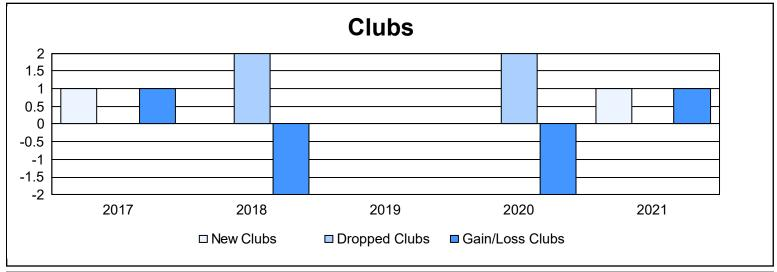
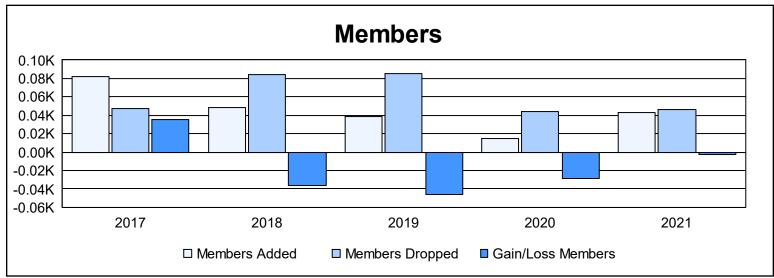
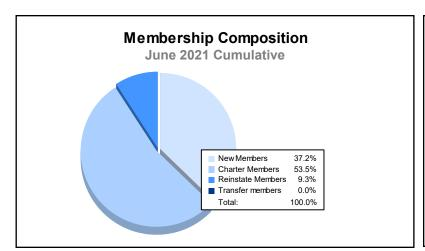
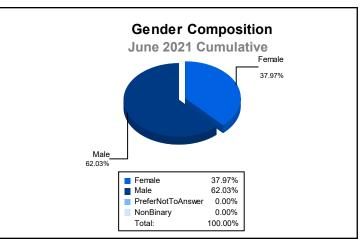
District 39 E As of June 2021 Cumulative

Year	New Clubs	Dropped Clubs	Gain/ Loss Clubs	New Members	Charter Members	Reinstate Members	Transfer Members	Total Member Added	Total Members Dropped	Gain/ Loss Members
2016-2017	1	0	1	56	23	2	1	82	47	35
2017-2018	0	2	-2	44	0	2	2	48	84	-36
2018-2019	0	0	0	30	0	8	1	39	85	-46
2019-2020	0	2	-2	14	0	1	0	15	44	-29
2020-2021	1	0	1	16	23	4	0	43	46	-3
Average	0	1	0	32	9	3	1	45	61	-16









MBR0065 Page 2 of 2 5/10/2022 2:53:59AM